

Indiastat.com

Database Guide

Learning Centre Indian Institute of Management Indore







INTRODUCTION





Indiastat.com is an endeavour of Data net India. It gives information about secondary level socio-economic India-centric statistical information. The database provides information about all the states in India in many sectors. Sourced from Ministries/Govt. Dept., the leading information classification includes Demographics, Industries, Labour and workforce, Education, Foreign Trade, and Telecommunication etc.

HOME PAGE

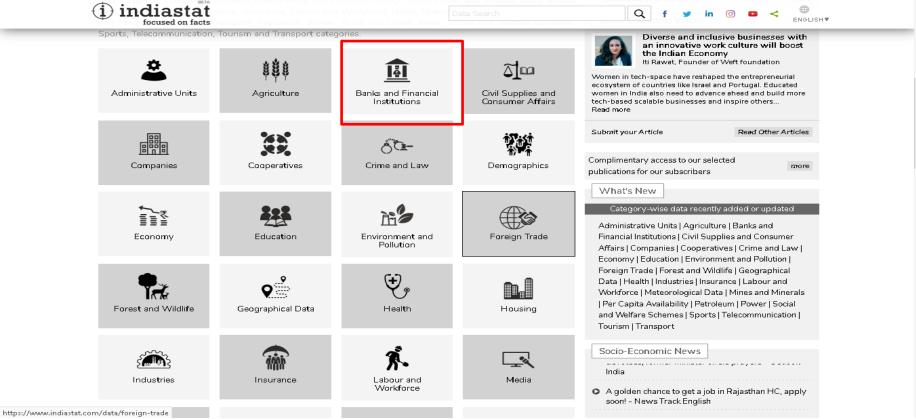


IIM-Indore has access to the site through IP based login. To access the site, please click on the Login tab then click on Through IP login.

	astat sed on facts			Data Search	LOGIN	ABOUT US	SUE f 💌	SSCRIBE		NTACT US
Home > Login										
	L	ogin Your Acco	unt				Als	o See		
	ough IP Login LOGIN BECTOR SPECIF	My Account New User? SignUp		OGIN Forgot Password?		Subscript Specimer Navigatin Our Subs Indiastat Reports Testimoni Credentia DOWNLOA Brochure Subscript Modes of FAQs Terms of	Data Ta g the Sit cribers Cited in F als s D ion Form Paymen	bles e for Data Research	Papers	and
IndiastatAgri IndiastatChildren IndiastatCrime IndiastatDemographics	IndiastatEconomy IndiastatEducation IndiastatEnergy IndiastatEnviron	IndiastatHealth IndiastatHousing IndiastatIndustry IndiastatInfra	IndiastatLabour IndiastatRural IndiastatSCST IndiastatTourism	IndiastatUrban IndiastatWelfare IndiastatWomen		Our Subscrib	ers	ATIO		
IndiastatAndhraPradesh	STATE SPECIFIO			(31)			NO NOTA	RY	;	
indiasacAndinaFragesii										more

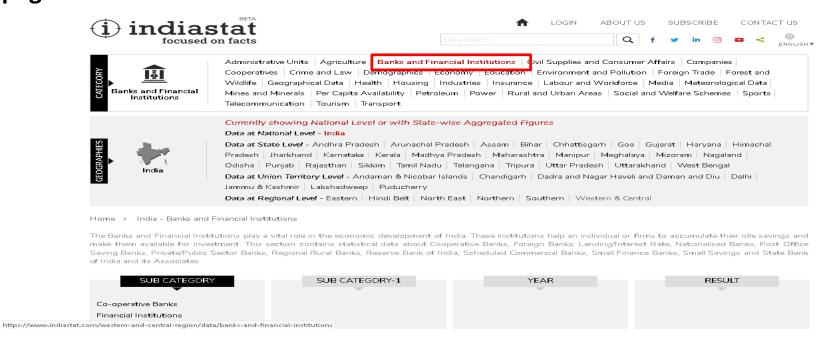


After login, click on any of the available 31 main data categories presented under "Socio-Economic Statistical Information about India" shown on the site's homepage.



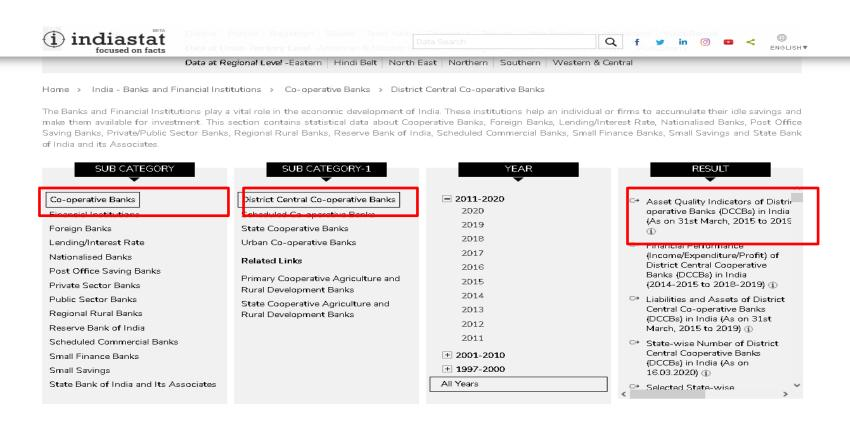


Click on any of the main data categories; it will lead to a page where the alphabetical list of its subcategories will be shown to you. Clicking on a subcategory will lead you to a further subcategory or the list of data table headings about the subcategory clicked. Above the listing of subcategories, the listing of main data categories is available for direct navigating to them from the page.





Click the subcategories & subcategories 1 and the year. Then Click the table heading to view the data table that will be shown in a separate window.





Users can save data in following 3 formats, which can either be viewed or downloaded. Users can also print the data.

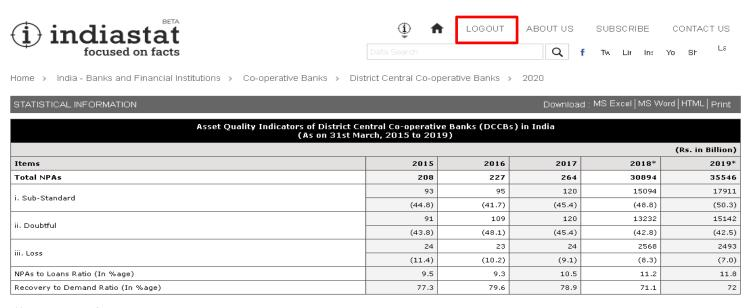
i indiastat		⊕ ⊕ Data Search	LOGOUT	ABOUT US	SUBSCRIBE	CONTACT US Yo Sr La	
Home > India - Banks and Financial Institution	ons > Co-operative Banks > Distr	ict Central Co-ope	rative Banks >	2020			
STATISTICAL INFORMATION				Download	; MS Excel MS Wo	ord HTML Print	
As	set Quality Indicators of District Cen (As on 31st Mar	tral Co-operative	Banks (DCCBs) in India			
	(NJ 011 O I JC FIG.	on, 2010 to 2013	<i>'</i>			(Rs. in Billio	
Items		2015	2016	2017	2018*	2019	
Total NPAs		208	227	264	30894	355	
i. Sub-Standard		93	95	120	15094	179	
		(44.8)	(41.7)	(45.4)	(48.8)	(50	
ii. Doubtful	-	91	109	120	13232	151	
		(43.8)	(48.1)	(45.4)	(42.8)	(42	
iii. Loss	-	24	23	24	2568	24	
		(11.4)	(10.2)	(9.1)	(8.3)	(7	
NPAs to Loans Ratio (In %age) Recovery to Demand Ratio (In %age)		9.5 77.3	9.3	10.5 78.9	71.1	1:	
Abbr.: NPAs: Non-Performing Assets. Note: *: Figures are Crore. : Figures in parentheses are percentages t : Components may not add up to the tota Source: Reserve Bank of India. (ON2131)							
	INDIASTAT	INITIATIVES					

H E L

HOW TO NAVIGATE DATA ON INDIASTAT.COM



Please log out of the database once you are done.



Abbr.: NPAs: Non-Performing Assets.

Note: * : Figures are Crore.

Read www.indiastat.com

: Figures in parentheses are percentages to total npas.

: Components may not add up to the total due to rounding off.

Source : Reserve Bank of India. (ON2131)

INDIASTAT INITIATIVES

A storehouse of socio-economic districts. A cluster of 11

Provides election data for all 543 parliamentary and 4120 state assembly A collection of over 4000 data-oriented publication in print, eBook, eFlipbook &

Soon to be launched, a comprehensive collection of Infographics, videos, maps



Thank You

Please write back at library@iimidr.ac.in for further help/clarification.





